



E-mail: zeno@ledcircle.com

Tel: +886-3-540-2430

Fax: +886-3-538-0376

SPECIFICATION

P/N: LCT-MD1001-01U

光圓科技股份有限公司 LED CIRCLE Technology Corporation 新竹市竹光路 8 號 14 樓之 8 14F-8, No. 8, Zhu-Guang Rd., HsinChu City, Taiwan WEB: www.ledcincle.com E-Mail: zeno@ledcincle.com TEL: +888-3-540-2430



Led Circle Technology Corpo

Web: <u>www.ledcircle.com</u>

E-mail: zeno@ledcircle.com

Tel: +886-3-540-2430

Fax: +886-3-538-0376







Description



The LCT-MD1001-01U is the Alva-AH350-08 LED

Driver, which is a Constant Current Output driver with universal AC input (85~264Vac) provides the 350mA constant DC current output, integrated with 1 or 2 or 3 or 4... .. or 10 pcs of compact LED Waterproof Module of LC-MD1001-01, which is composed by 1W Luxeon High Power LED, die-cast aluminum base, and precise focus lens. This modular product can be simple and compact light sources of LED luminaries or fixtures. With unique aluminum base, the heat is efficiently managed at preferable working temperature, thus enable LEDs having stable light output and lifetime. The LED is encapsulated in a unique structure to conform class IP66 protection. This unit offers easy and convenient design solutions to both lights manufacturer and lighting designer. Other size, other LED, other colour pattern, and other array layout are available on request.Other LED CCD Drivers from our Alva product series are available. Please just to visit the web of www.ledcircle.com or contact with zeno@ledcircle.com for the detail information.

Features

- ➢ IP66 Waterproof.
- > Robust, 1W high power solid state lighting.
- Unique shape, ultra slim, hidden source.
- Good heat dissipation.
- Dynamic, vivid colors.
- Low voltage operation.
- The heat is efficiently managed at preferable working temperature.
- Small/Compact size.
- Easy for being retrofitted into existing traditional lighting fixture and indoor/outdoor lighting system.

Benefits

- Long lifetime, free of maintenance
- > To offer easy and convenient design solutions
- Have flexible configurations including Warm white, White, Red, Green, Blue, Amber and RGBW mixed and other customized configuration
- Light weight
- > Enhance the value of your products
- Provides flexibility to designers
- It is a hazard free product
- > It can be integrated in to existing lighting system
- ➢ Facilitates new fixture design
- > Facilitates low profile fixture design

Materials

- > LED: High power high brightness Luxeon 1W.
- Metal base : Extrusion Aluminum.
- Lens: High Optical grade High transparency PMMA
- **Cover cap** : Polycarbonate.
- **Wire :** Teflon wire 24AWG.
- Screw : Stainless.



LED Circle Technology Corporation

Web: www.ledcircle.com

Typical Applications

- Architectural lighting
- ➢ Garden lighting
- ➤ In-ground lights.
- ➤ Floodlight.
- ➤ Cove lighting
- Cornice lighting

E-mail: zeno@ledcircle.com Tel: +88

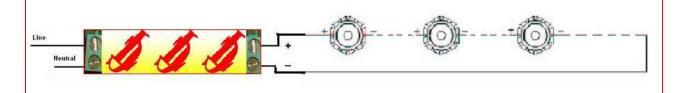
 \triangleright

Tel: +886-3-540-2430 Landscape lighting

Fax: +886-3-538-0376

- Under-Water lighting
- Vending machine lighting
- ➢ Wall sconces
- Under-cabinet lighting
- Projectors
- Decorative lights
- Pool/fountain lights


Driver wiring Diagram (Alva-AH350-08 LED Driver +LC-MD1001-01 1W LED Waterproof Module)



Selection Guide			
Part Number	Description		
LCT-MD1001-01U-1WW-X-XXX	1WW arm White Waterproof Module		
LCT-MD1001-01U-1W-X-XXX	1W White Waterproof Module		
LCT-MD1001-01U-1R-X-XXX	1W Red Waterproof Module		
LCT-MD1001-01U-1G-X-XXX	1W Green Waterproof Module		
LCT-MD1001-01U-1B-X-XXX	1W Blue Waterproof Module		
LCT-MD1001-01U-1A-X-XXX	1WAmber Waterproof Module		
LCT-MD1001-01U-XX-X-XXX	1W Customized Waterproof Module		

Note:

- 1. The XX is the project code of the customized products .
- 2. The X is the Type of the module.





С



S06	6°Acrylic lens with Smooth surface
S10	10°Acrylic lens with Smooth surface

S15	15° Acrylic lens with Smooth surface
S20	20° Acrylic lens with Smooth surface
R25	25° Acrylic lens with Rough/ball surface
R38	38° Acrylic lens with Rough/ball surface
R45	45° Acrylic lens with Rough/ball surface
S110	110° Acrylic lens with Smooth surface
S140	140° Acrylic lens with Smooth surface

Electrical character	istics	
Input	_	
Parameter	Min	Max
Input Voltage Range	85Vac	264Vac
Input Frequency	47Hz	63Hz
Input Current	N/A	N/A
Efficiency	Typical 8	0%~85%

Note: The Input Current is depended on the LEDs that you have selected. (Contact our engineer for the detail)

Environmental Ratings		
Parameter	Min	Max
Operating Ambient Temperature	-20	60
Storage Ambient Temperature	-20	80





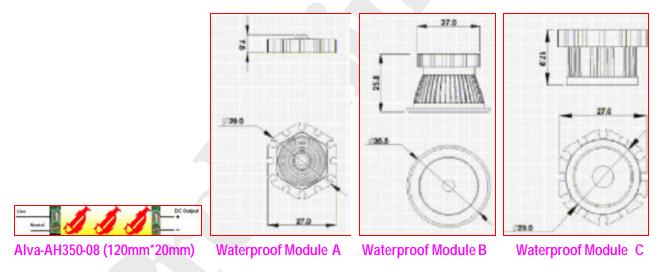
n E-mail: <u>zeno@ledcircle.com</u>

Tel: +886-3-540-2430

LED Selection (per Luxeon from LUMILEDS)

Color	Radiation pattern	Dominant wavelength nm	LED Watts	
Red	Batwing/ Lambertian / Side emitting	625	1	
Amber		590	1	
Green		530	1	
- Second		470	1	
White		5500 K	1	
Warm White	Batwing	3000 – 3500 K	1	

Drawing and Diagram :



Important: Please contact our engineer to ensure installation and maintenance being properly executed to obtain maximum performance, efficiency and durability from the LED lighting product.

Disclaimer: While every care has been taken with the details on this specification sheet, we accept no responsibility for any inaccuracies and reserve the right to change these specifications without notice to always ensure that you are receiving a superior product.

